


Revert trend groups to defaults



Fluorine

If you no longer need your custom trend groups in Observer, you can restore Observer trend groups to the defaults that were loaded upon [installing Observer](#).

Procedure

 Doing this will **delete all custom trend groups**.

To revert all Observer trend groups to the default groups, follow these steps:

1. Log into [Observer](#) and click  >  to navigate to the [Settings](#) page. Then, click the **Trend Groups** tab.
2. At the top of the page, choose the **Trend Groups** tab.
3. Click the **Revert Trend Groups** button. Then, click **OK** to revert all trend groups to defaults or **Cancel** to quit this action.



Similar topics

- [Install Replicator for ServiceNow](#)
- [Get started with Observer](#)
- [Configure your Observer settings](#)
- [Configure your general preferences](#)
- [Configure alert notification emails](#)

Contact Perspective Support



US: 1 888 620 8880

UK: 44 208 068 5953

support@perspectium.com