

Create Perspectium Comments from ServiceNow Observer rule

Fluorine+




The **Perspectium Comments from ServiceNow Observer rule** prevents incoming ServiceNow incident comments from being shared back out of Freshservice. [Learn more about Freshdesk Observer rules.](#)

Prerequisites

- ⚠ You must have the Freshdesk **Admin** role to complete the procedure described below.
- ⚠ You will first need to [create custom Freshdesk ticket fields](#).

Procedure

To create custom the Perspectium Comments from ServiceNow Observer rule, follow these steps:

1. Log into Freshdesk and navigate to  **Admin > Observer** (under **Helpdesk Productivity**).
2. In the upper right-hand corner of the **Observer Rules** screen, click **New Rule**.
3. In the resulting form, type **Perspectium Updates ServiceNow** for the **Rule Name**.
4. Under **When an action performed by...**, select **Agent or Requester**.
5. Under **involves any of these events**, select **Note is added** from the first dropdown and then **Public** from the **Type** dropdown.
6. Under **on tickets with these properties**, choose the **Match ALL of the below** option and make sure that the  **(ticket)** option is selected. Then, from the dropdowns, select **Type > Is** and type/select **Incident**.
7. Click  **Add new condition**. From the dropdowns, select **Updated Via > Is** and type/select **Note**.
8. Under **perform these actions**, select **Set Updated Via as > Freshdesk**.
9. At the bottom right-hand corner of the screen, click **Save** to finish creating the Observer rule.

Similar topics

- [ServiceBond for Freshdesk](#)
- [Get started with ServiceBond for Freshdesk](#)
- [Create Freshdesk Dispatch'r rules](#)
- [Create Perspectium Inserts ServiceNow Dispatch'r rule](#)
- [Create Perspectium Inserts from ServiceNow Dispatch'r rule](#)

Contact Perspectium Support



US: 1 888 620 8880

UK: 44 208 068 5953

support@perspectium.com